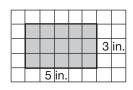
Standard Units

For 1 through 3, count the square units. Then write the area.

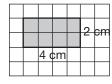
1.



2




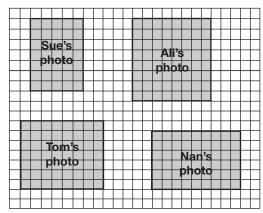
3.



Use the diagram of the bulletin board for 4 through 6.

4. What is the area of each student's photo?





5. What is the area of Sue's photo and Tom's photo?

 \Box = 1 square inch

A 80 square inches

C 90 square inches

B 81 square inches

D 91 square inches

6. Colleen's photo is 9 inches long and 7 inches wide. Is it larger or smaller than Ali's photo? Explain how you know.