

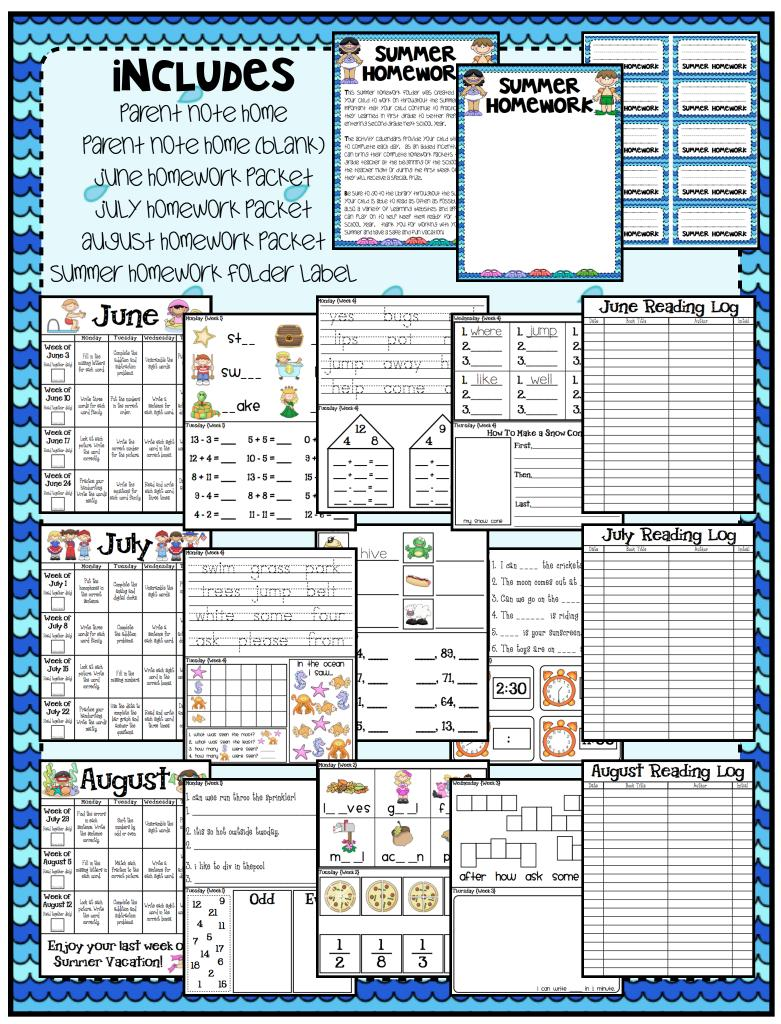
this file includes homework packets for june, july and august 2013, a Label for a summer homework folder and a parent note home.

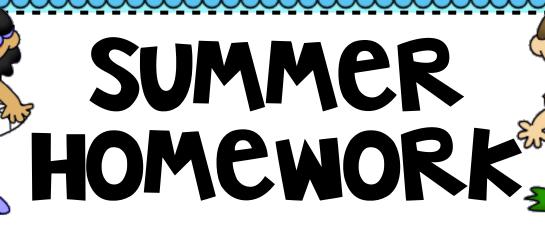
### MRS. JONES CREATION STATION

**EMAIL: MRSJONESCREATIONSTATION 9MAIL.COM** 

BLO9: MRSJONESCREATIONSTATION.BLO9SPOT.COM

9RAPHICS: <u>www.THISTLE9IRLDESI9NS.COM</u>






This summer homework folder was created for you and your child to work on throughout the summer. It is very important that your child continue to practice the skills they learned in first grade to better prepare them for entering second grade next school year.

The activity calendars provide your child with an activity to complete each day. as an added incentive your child can bring their complete homework packets to their first grade teacher at the beginning of the school year (meet the teacher night or during the first week of school) and they will receive a special prize.

Be sure to 90 to the Library throughout the summer so that your child is able to read as often as possible. There are also a variety of Learning websites and apps your child can play on to help keep them ready for the upcoming school year. Thank you for working with your child this summer and have a safe and fun vacation!





## June



	Monday	Tuesday	Wednesday	Thursday
Week of June 3 Read together daily!  Parent Initial	Fill in the missing letters for each word.	Complete the addition and subtraction problems.	Unscramble the Sight words.	Put the words in alphabetical order.
Week of June 10  Read together daily!  Parent Initial	Write three words for each word family.	Put the numbers in the correct order.	Write a sentence for each sight word.	Write a story about a fun activity you have done on summer vacation.
Week of June 17 Read together daily!  Parent Initial	Look at each picture. Write the word correctly.	Write the correct number for the picture.	Write each sight word in the correct boxes.	Write as many words as you can in 1 minute.
Week of June 24 Read together daily!  Parent Initial	Practice your handwriting. Write the words neatly.	Write the equations for each word family.	Read and write each sight word three times.	Draw a picture and write how to make a snow cone.

#### Monday (Week 1)



S+\_\_



\_\_es+



SW\_\_\_



ba\_\_



\_\_ake



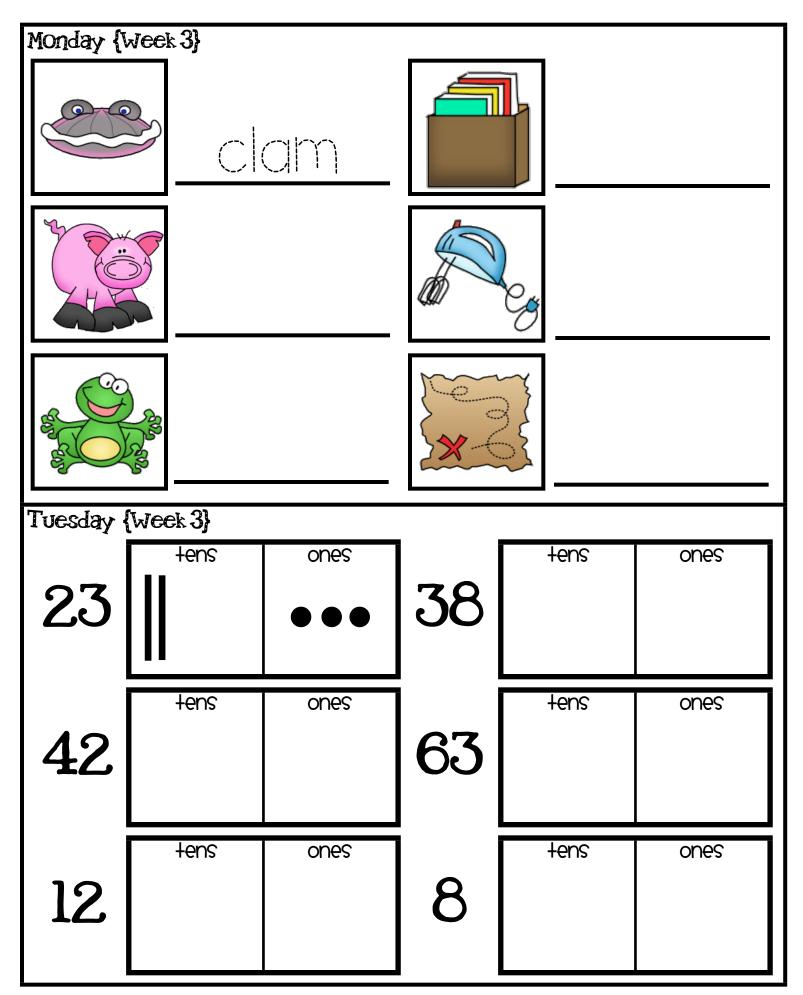
\_\_een


Tuesday (Week 1)

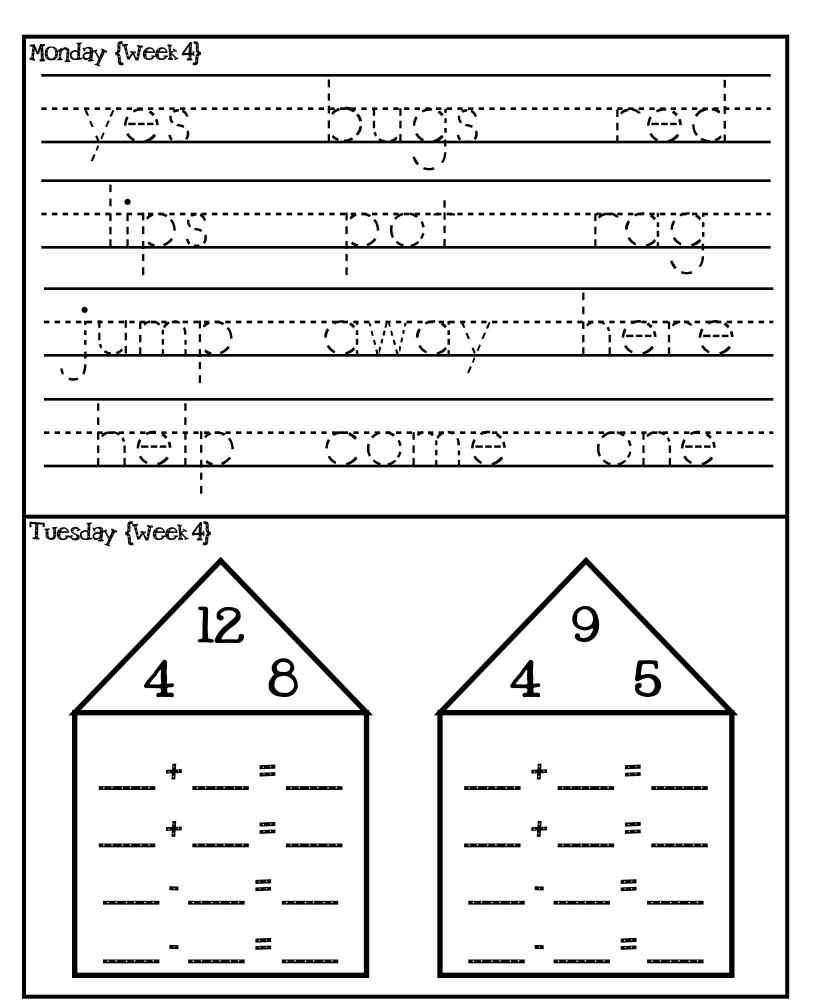
Wednesday (Week 1) hem+ = ehre = uoy = dan = ook = asid = meco **=** \_\_\_ Thursday (Week 1) Word Bank 2.\_\_\_\_ blue house am jog 3.\_\_\_\_ card man gate grape are open the Sun

Monday (Week 2)				
_ap	_a	re	_	_ig
		<u></u>		ack
Truck to took 9)				
Tuesday (Week 2)  8 3	12	9	6	17
14 4	10	15	6	2

Wednesday (We	eck 2}		
Word	1		
Bank	2.		
how			
are	3		_
g00d	4.		
play	''		
see	5		
come	6.		
Thursday (Week	<u> </u>		
Thursday (Week beginnin		middle	end
		middle	end







Wednesday (Week 4)		
1. where	1. jump	1. this
2	2	2
3	3	3
1. <u>  ke</u>	1. <u>well</u>	1. <u>who</u>
2	2	2
3	3	3
Thursday (Week 4) How T	o Make a Snow	Cone
	First,	<del></del>
		<del>-</del>
	Then,	
	Last,	

## June Reading Log

		<u> </u>	<u> </u>
Date	Book Title	Author	Initial







	Monday	Tuesday	Wednesday	Thursday
Week of July 1 Read together daily!  Parent Initial	Put the homophones in the correct sentence.	Complete the analog and digital clocks.	Unscramble the Sight words.	Put the words in alphabetical order.
Week of July 8  Read together daily!  Parent Initial	Write three words for each word family.	Complete the addition problems.	Write a sentence for each sight word.	Write a story about a fun activity you have done on summer vacation.
Week of July 15  Read together daily!  Parent Initial	Look at each picture. Write the word correctly.	Fill in the missing numbers.	Write each sight word in the correct boxes.	Write as many words as you can in 1 minute.
Week of July 22  Read together daily!  Parent Initial	Practice your handwriting. Write the words neatly.	Use the data to complete the bar graph and answer the questions.	Read and write each sight word three times.	Draw a picture and write about how to stay cool during the hot summer.

### Monday (Week 1)

### Word Bank


here
sail
knight
sale
hear
night

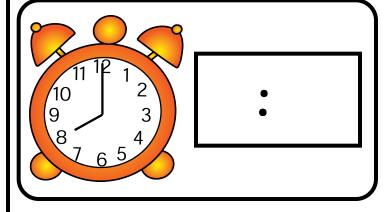
- Word 1. I can \_\_\_\_ the crickets chirp.
  - 2. The moon comes out at \_\_\_\_.
  - 3. Can we go on the \_\_\_\_boat?
  - 4. The \_\_\_\_ is riding a horse.
  - 5. \_\_\_\_ is your sunscreen.
  - 6. The toys are on \_\_\_\_ at the store.

#### Tuesday {Week 1}



2:30







Wednesday (Week 1) tsih = hwo = neo = keil = adsi = mace = SWa = hatt = Thursday (Week 1) Word Bank 2.\_\_\_\_ race apple jump march 3.\_\_\_\_ wait down put zip quick fox play watch

Monday (Week 2)		
_ark	_ine	_oke
_0W	_ie	_el+

Tuesday (Week 2)

Wednesday (We			
Word	1		
Bank want	2		
have	3		
uill they	4		
with	5		
that	6		
Thursday (Weel	k <b>2</b> }		
beginnin	ng	middle	end


# Monday (Week 3)

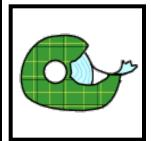
hive













Tuesday (Week 3)

\_\_\_\_, 24, \_\_\_\_

\_\_\_\_, 89, \_\_\_\_

, 97,


, 71,

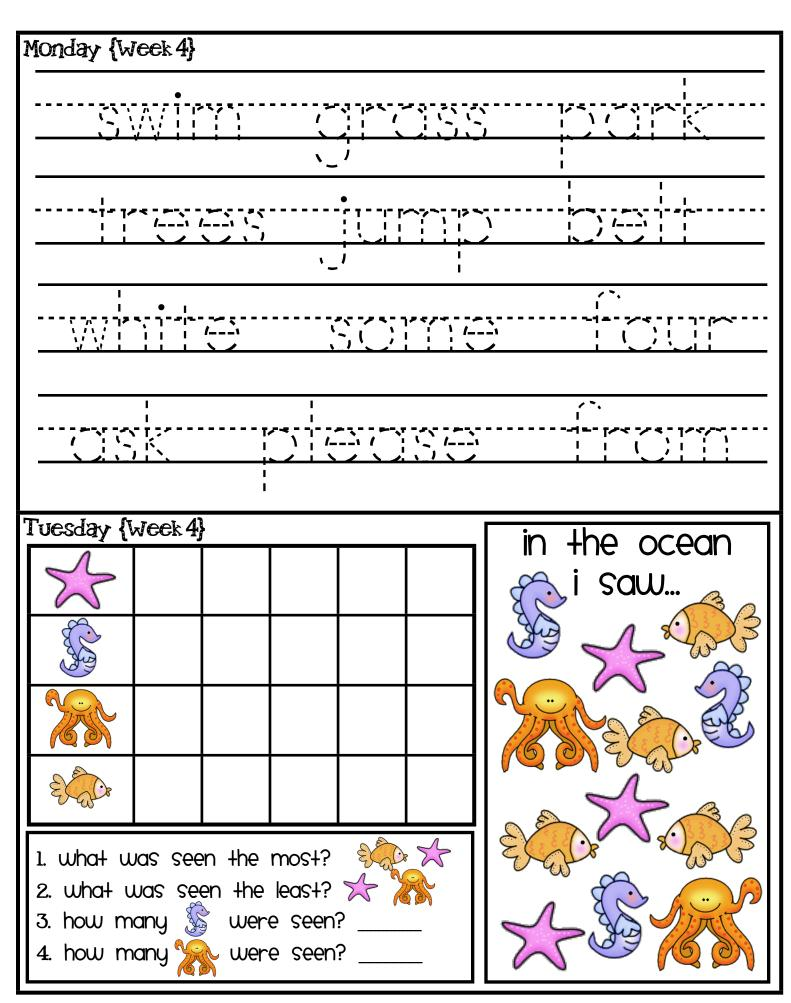
\_\_\_\_, 31, \_\_\_\_

, 64,

\_\_\_\_, 45, \_\_\_\_

\_\_\_\_, 13, \_\_\_\_





Wednesday (Week 4)		
l.every	1. <u>when</u>	1. <u>were</u>
2	2	2
3	3	3
1. <u>stop</u>	1. Know	<b>1.</b> <u>could</u>
2	2	2
3	3	3
Thursday (Week 4) How To S	tay Cool In the	Summer
		······
		·····

## July Reading Log

Date Book Title Author Initial  Initial  Initial  Initial  Initial  Initial  Initial  Initial		<u> </u>		
	Date	Book Title	Author	Initial
				<u> </u>
				†
				<u> </u>



## August

	Monday	Tuesday	Wednesday	Thursday
Week of July 29  Read together daily!  Parent Initial	Find the errors in each sentence. Write the sentence correctly.	Sort the numbers by odd or even.	Unscramble the Sight words.	Put the words in alphabetical order.
Week of August 5 Read together daily!  Parent Initial	Fill in the missing letters in each word.	Match each fraction to the correct picture.	Write a sentence for each sight word.	Write a story about a fun activity you have done on summer vacation.
Week of August 12 Read together daily!  Parent Initial	Look at each picture. Write the word correctly.	Complete the addition and subtraction problems.	Write each sight word in the correct boxes.	Write as many words as you can in 1 minute.

Enjoy your last week of Summer Vacation!

Monday	{Week	1}

1. can wee run throo the Sprinkler!

1. \_\_\_\_\_\_

2. itis so hot outside twoday.

2.

3. i like to div in the pool

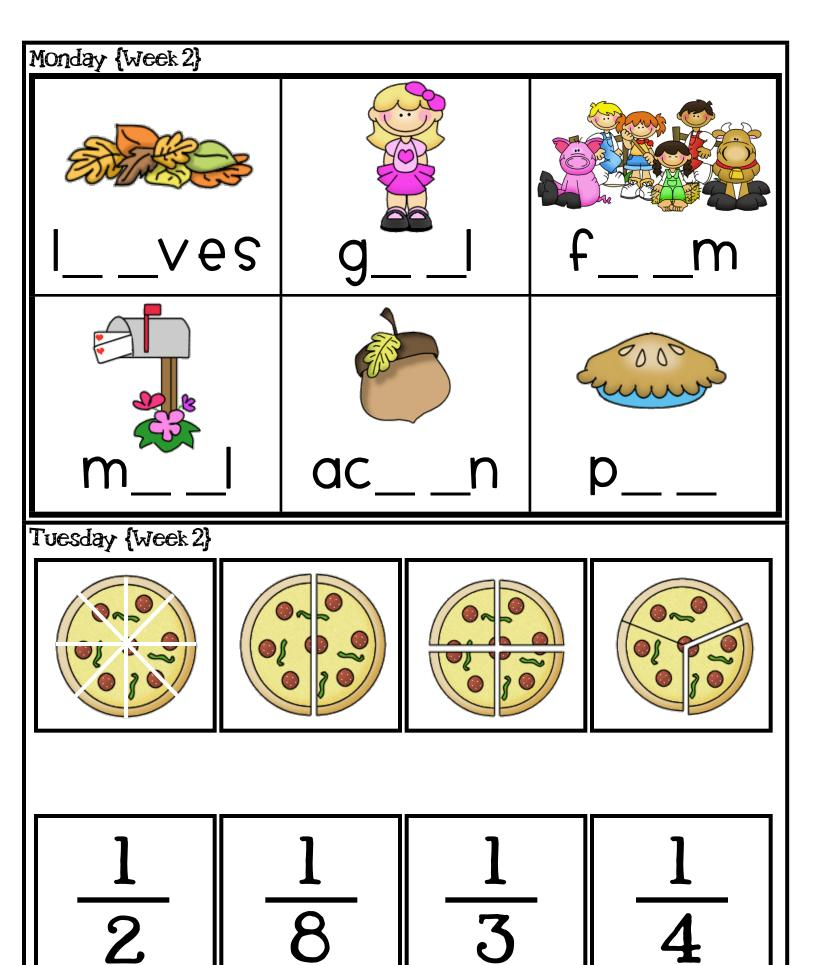
3.

### Tuesday (Week 1)

### Odd


### Even

Wednesday (Week 1) wnko = tuo = heyt = tel = klwa = hatw = gvie = \_\_\_\_ keli = Thursday (Week 1) Word Bank read dirt way kite have ice catch make bug light fun cake



Wednesday (Week 2)					
Mord	1				
Bank think	2				
going	3				
may	4.				
want	5.				
two	Ø. <u> </u>				
to	6				
Thursday (Week 2)					
Thursday (Week	: 2}				
Thursday (Week beginnin		middle	end		
		middle	end		
		middle	end		
		middle	end		
		middle	end		
		middle	end		
		middle	end		
		middle	end		

### Monday (Week 3)




### crab





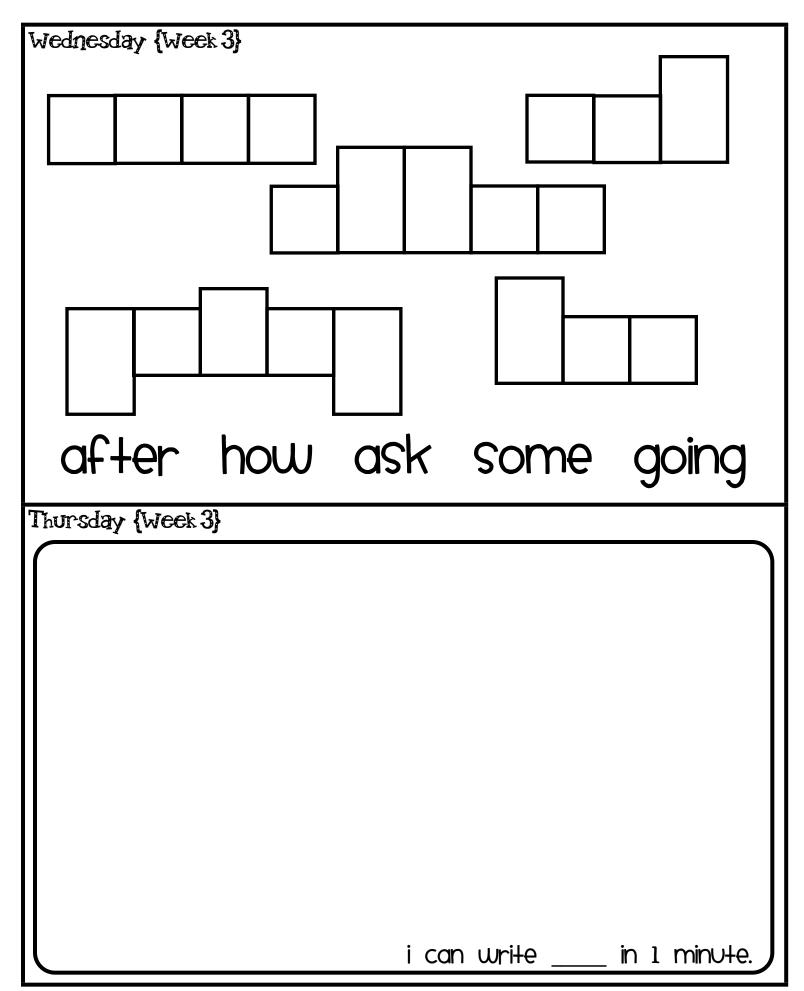








### Tuesday (Week 3)



### August Reading Log

<b>)</b>			<b>9</b>
Date	Book Title	Author	Initial

SUMMER HOMEWORK	SUMMER HOMEWORK
SUMMER HOMEWORK	SUMMER HOMEWORK
SUMMER HOMEWORK	SUMMER HOMEWORK
SUMMER HOMEWORK	SUMMER HOMEWORK
SUMMER HOMEWORK	SUMMER HOMEWORK